

LED

RCL G2 8 | LED Channel Retrofit Kit

Features:

- High performance LED technology
- 90+ CRI Standard
- 0-10V dimming drivers standard
- DALI drivers available
- Field replaceable LED boards and drivers
- Frosted diffuser available to help minimize glare and improve aesthetics
- A wide variety of lumen packages and lengths allows for flexibility in design and helps maximize energy savings
- Saves on installation cost, material cost, and waste
- Advanced controls available

Applications:

Suitable for most commercial, industrial and institutional applications

- Office
- Retail
- Warehouse
- Coves
- Valences

Predicted Lifetime:

- L70: \geq 129,000 hrs (calculated)
- L80: \geq 81,000 hrs (calculated)
- L90: ≥ 39,000 hrs (reported)
- 85% lumen maintenance @ 60,000 hrs (based on LM80 and insitu laboratory testing)

Construction:

- Precision brake formed from heavy gauge cold rolled steel
- Highly durable, highly reflective white finish

Certifications:

- UL 1598 listed for US and Canada, suitable for damp locations
- DesignLights Consortium qualified on specific configurations (refer to DLC qualified products list for exact model numbers) http://designlights.org/





Ambient Operating Temp.:

• -30°C to 40°C

Warranty:

- 5 year limited system warranty see www.LumenFocus.com for complete warranty terms and conditions
- 10 year warranty option available on specific models (Not available on all models. Certain conditions

(Not available on all models. Certain conditions apply. Consult factory or sales representative for details.)













Ordering Guide:

example: RCL G2 8 MD UV FR 940 4.25" ZOSMD EM1

| | | | | | | | Схитріє | . NCL 02 0 MD 0V IN 940 | 1.25 2031110 211 |
|--|--------------------|----------|---|----------------------|------------------------------------|---|--|--|---|
| Series | Version | Length | Output | Voltage | Shielding | CRI/CCT | Channel Width | Controls | Options |
| RCL | G 2 | 8 | | | | | | | |
| RCL | G2 Gen 2 | 8 | LW Low | UV 120-277 | Blank No Lenses | 930 90 CRI/3000K | X.XX" Specify Channel Width | Blank No Controls | Blank No Options |
| | | | ML Medium Low MD Medium MH Medium High HI High VH Very High SH Super High | 34 347V | FR Frosted Acrylic Diffusers | 935 90 CRI/3500K 940 90 CRI/4000K 950 90 CRI/5000K | (in inches) VAR Variable - Adjusts to fit channel widths from 4.00" to 5.00" | ZSOL Leviton Intellect Solo Programmable PIR/Daylight Harvesting Sensor (1) ZOSMD Microwave Occupancy Sensor with Photocell (On/Off/Dim) (2) ZLDS Leviton Intellect DALI Sensor with Dimming/Occupancy/ Daylight Harvesting with Newtork Capabilities (3) ZL7S Leviton Intellect 0-10V Sensor with Dimming/Occupancy/ Daylight Harvesting with Newtork | EXT10 10-Year Extended Warranty ⁽⁴⁾ EM1 Emergency Pack - Up to 8W ⁽⁵⁾ EM2 Emergency Pack - Up to 16W ⁽⁵⁾ CC Conformal Coating LVL 0-10V Dimming Leac for Easy Field Access |
| Notes O See Page 4 for more details. O 120-277V only. See page 4 for more details. O See page 5 for more details. O Not available on all models. Certain conditions apply. Consult factory or sales representative for details. O 120-277V only / O°C-50°C ambient. | | | | | | | | Capabilities ⁽³⁾ ZLDC Leviton Intellect DALI Fixture Controller with Newtork Capabilities ⁽³⁾ ZL7C Leviton Intellect 0-10V Fixture Controller with Newtork Capabilities ⁽³⁾ ZENLO Enlighted One Micro Sensor with Dimming/Occupancy/Daylight Harvesting ⁽³⁾ ZENLC Enlighted Connected Micro Sensor | BAA Buy American Act Compliant |
| Accessories (order separately) STD(480V) 480V to 277V Step Down Transformer Controls Accessories (order separately) | | | | | | | | with Dimming/Occupancy/Daylight Harvesting ⁽³⁾ ZENLI Enlighted IoT Micro Sensor with Dimming/Occupancy/Daylight Harvesting ⁽³⁾ | |

Controls Accessories (order separately)



For Leviton Intellect Solo Controls

ZLSOR-RA1 Wireless IR Programming Tool (For ZSOL)



For Leviton Intellect Networked Controls


DRKDN-U1W 1-Button Wireless Wall Controller
DRKDN-U2W 2-Button Wireless Wall Controller
DRKDN-U2W 4-Button Wireless Wall Controller
DRKDN-U8W 8-Button Wireless Wall Controller



For Enlighted Controls

WS-2-00 Enlighted Remote Control Wall (for Enlighted Connected & IoT)
WS-2-00-IL Enlighted Remote Control Wall

(for Enlighted One)





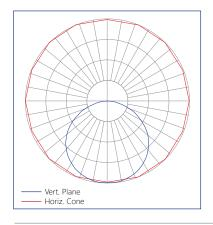


Performance Chart:

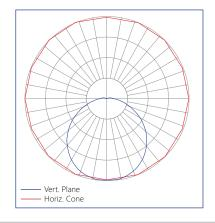
| Catalog # | Watts | Lumens (930) | LPW (930) | Lumens (935) | LPW (935) | Lumens (940) | LPW (940) | Lumens (950) | LPW (950) |
|-----------------------|-------|-----------------|--------------|-----------------|--------------|-----------------|--------------|-----------------|--------------|
| RCL G2 8 LW UV FR 9xx | 28.5 | 4249.9 | 148.9 | 4267.8 | 149.5 | 4369.2 | 153.1 | 4369.2 | 153.1 |
| RCL G2 8 ML UV FR 9xx | 43.1 | 6316.6 | 146.6 | 6343.2 | 147.2 | 6493.9 | 150.7 | 6493.9 | 150.7 |
| RCL G2 8 MD UV FR 9xx | 58.2 | 8221.1 | 141.3 | 8255.8 | 141.9 | 8451.8 | 145.2 | 8451.8 | 145.2 |
| RCL G2 8 MH UV FR 9xx | 68.1 | 10253.6 | 150.5 | 10296.8 | 151.1 | 10541.3 | 154.7 | 10541.3 | 154.7 |
| RCL G2 8 HI UV FR 9xx | 85.1 | 12507.7 | 146.9 | 12560.4 | 147.5 | 12858.8 | 151.0 | 12858.8 | 151.0 |
| RCL G2 8 VH UV FR 9xx | 112.6 | 16404.0 | 145.7 | 16473.2 | 146.4 | 16864.4 | 149.8 | 16864.4 | 149.8 |
| RCL G2 8 SH UV FR 9xx | 146.7 | 20528.6 | 139.9 | 20615.1 | 140.5 | 21104.8 | 143.9 | 21104.8 | 143.9 |
| RCL G2 8 LW UV 9xx | 28.5 | 4467.1 | 156.5 | 4485.9 | 157.1 | 4592.5 | 160.9 | 4592.5 | 160.9 |
| RCL G2 8 ML UV 9xx | 43.1 | 6639.4 | 154.1 | 6667.4 | 154.8 | 6825.8 | 158.4 | 6825.8 | 158.4 |
| RCL G2 8 MD UV 9xx | 58.2 | 8641.3 | 148.5 | 8677.7 | 149.1 | 8883.8 | 152.7 | 8883.8 | 152.7 |
| RCL G2 8 MH UV 9xx | 68.1 | 10777.6 | 158.2 | 10823.0 | 158.8 | 11080.1 | 162.6 | 11080.1 | 162.6 |
| RCL G2 8 HI UV 9xx | 85.1 | 13147.0 | 154.4 | 13202.4 | 155.1 | 13516.0 | 158.7 | 13516.0 | 158.7 |
| RCL G2 8 VH UV 9xx | 112.6 | 17242.4 | 153.2 | 17315.1 | 153.8 | 17726.4 | 157.5 | 17726.4 | 157.5 |
| RCL G2 8 SH UV 9xx | 146.7 | 21577.8 | 147.1 | 21668.7 | 147.7 | 22183.4 | 151.2 | 22183.4 | 151.2 |

Photometric Data:

Relative Luminous Intensity RCL G2 - no lens



Relative Luminous Intensity RCL G2 - with Frosted Diffuser

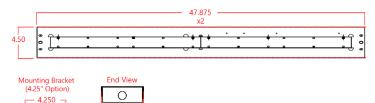


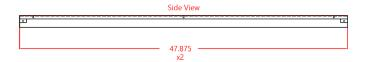


The RCL G2 features field replaceable boards and drivers. This allows you to upgrade to more efficient technology in the future. Or, in the rare event of a failure, you can rapidly replace defective components. Re-boardABILITY helps to ensure you won't get stuck with an obsolete light fixture. Learn more about Re-boardABILITY here.



Schematic:









Controls Summary:

| Control Code | Туре | Capabilities | Communication | | |
|-----------------|--------------------------------------|---|--|--|--|
| ZSOL | Motion (PIR), Daylight Harvesting | High/Low/Off | Wired 0-10V, Programmable via IR remote (sold separately) | | |
| ZOSMD | Motion (Microwave), Photosensor | On/Low/Off | Wired 1-10V | | |
| ZLxS | Motion (PIR), Daylight Harvesting | High/Low/Off, High-End Trim, Grouping, Scheduling, Demand Response*, BMS Integration*, LLLC (Green- MAX DRC) | Wireless Zigbee 2.4 GHz Mesh, Programmable via GreenMAX DRC app. for iOS or Android along with DRKDN-UxW Wall Controller (sold separately) | | |
| ZLxC | Controller, No Sensors | High/Low/Off, High-End Trim, Grouping, Scheduling, Demand Response*, BMS Integration*, LLLC (Green- MAX DRC) | Wireless Zigbee 2.4 GHz Mesh, Programmable via GreenMAX DRC app. for iOS or Android along with DRKDN-UxW Wall Controller (sold separately) | | |
| ZENLO | Motion (PIR), Daylight Harvesting | High/Low/Off, High-End Trim, Grouping, Upgradable to Connected (ZENLC) or IoT (ZENLI) | Wireless Bluetooth Low Energy Mesh, Programmable via Enlighted Room Controller WS-2-00-IL (sold separately) | | |
| ZENLC | Motion (PIR), Daylight Harvesting | High/Low/Off, High-End Trim, Grouping, Scheduling*, Energy Monitoring*, BMS Integration*, Upgradable to IoT (ZENLI), LLLC (Enlighted IoT)* | Wireless Bluetooth Low Energy Mesh, Programmable via Enlighted IoT Software | | |
| ZENLI | Motion (PIR), Daylight Harvesting | High/Low/Off, High-End Trim, Grouping, Scheduling*, Energy Monitoring*, BMS Integration*, LLLC (Enlighted IoT)*, Space - Building Utilization*, Where - Real Time Location Services* | Wireless Bluetooth Low Energy Mesh, Programmable via Enlighted IoT Software | | |

LLLC = Luminaire Level Lighting Control

Leviton Intellect Solo Dimming Sensor (ZSOL)

The RCL G2 can be equipped with an integrated Leviton Intellect Solo Sensor ("ZSOL" option). This is a 0-10V dimming Passive Infrared (PIR) occupancy and daylight harvesting sensor.

Other features:

- Partial-on
- · Partial-off
- 8' to 10' mounting height
- IP20 rated
- Detection angle: 120 degrees
- IR remote available for programming sensor from the floor (sold separately)
- Can be used to comply with IECC, ASHRAE 90.1 and 2019 Title 24, Part 6 dimming, occupancy/vacancy sensing and daylight harvesting requirements.





ZOSMD option: Leviton 0-10V High Frequency Microwave Sensor

The RCL G2 can be equipped with an integrated Leviton 0-10V dimming high frequency microwave sensor ("ZOSMD" option). The ZOSMD detects motion through low density materials allowing it to be installed out of site, under the RCL's frosted lens. The high frequency waves offer less interference and false tripping than traditional sensing technology for reliable occupancy applications. The integrated daylighting sensor detects natural light and turns lights ON or keeps lights OFF in response to available natural light or the daylight set point when motion is detected.

Features:

- Automatic switching or dimming based on motion
- Ambient light override
- Designed to detect movement behind low-density fixture materials or behind objects made of plastic or glass

up to 40' mounting height

Wide Detection Zone: up to 52'

diameter

- Standby Dimming Level: 10% / 20% / 30% / 50%
- IP20 rated
- 120-277V





^{*} Additional equipment required. Contact LumenFocus representative for details



GreenMAX DRC Wireless Networked Control System

with Leviton Intellect Sensors & Controllers

The GreenMAX DRC Wireless Keypad Room Controllers are used as the brain of the system, managing the fixture integrated Leviton Intellect sensors & controllers. Wirelessly commission, configure, control, monitor and provision the GreenMAX DRC system using the GreenMAX DRC App and an Android or iOS smart device.

- Occupancy/Vacancy Sensing
- Multi-Level Lighting, Partial-On, Partial-Off
- Daylight Harvesting
- Task Tuning
- Scheduling
- Grouping
- Demand Response
- BMS Integration
- ZigBee 2.4 GHz Wireless Mesh Network
- Up to 75' between devices
- * DRKDN-UxW room controller required for full functionality and programming of Intellect sensors & controllers





- PIR Occupancy Sensor
- Daylight Sensor
- 0-10V or DALI
- Up to 20' mounting height



- Wireless fixture controller, no sensor
- 0-10V or DALI



- 1-, 2-, 4-, and 8-button configurations
- Line voltage powered: 120-277V
- Max capacity: 60 devices
- Programmable: On/Off/Raise/Lower/ Toggle/Scene
- Use any Android or iOS device for configuration using the GreenMAX DRC App

Enlighted: All-in-one sensors, upgradeable systems

Enlighted's SMART Micro Sensor is an all-in-one unit: task tuning, high-end trimming, daylight harvesting, and occupancy/vacancy detection. **Max installation height is 15 feet.**

Enlighted sensors come standard with the Enlighted One system (the "ZENLO" option). Enlighted Connected ("ZENLC") offers even more options. The Enlighted IoT ("ZENLI") option allows the full implementation of Enlighted's services. Each system can be fully upgraded to the next tier in the future. So if you start with Enlighted One but want to add energy reporting or building management systems integration in the future, you can.



| Enlighted Capabilities* | Enlighted One (ZENLO) | Enlighted Connected (ZENLC) | Enlighted IoT (ZENLI) |
|--|--------------------------|-----------------------------------|--------------------------|
| Motion and Switch Groups | ✓ | ✓ | ✓ |
| Daylight Harvesting | ✓ | ✓ | ✓ |
| Schedule Lighting | | ✓ | ✓ |
| Energy Reporting & Optimization | | ✓ | ✓ |
| Environment Data & Lighting Controls API | | ✓ | ✓ |
| Building Management System Integration | | ✓ | ✓ |
| Where & Space Applications | | | ✓ |
| Location & Occupancy APIs & Beaconing | | | ✓ |
| Future App & API Ready | | | ✓ |

Note: Additional equipment required ZENLC and ZENLI

Real-time data analytics

Enlighted's control units compile data in real-time, which can be viewed via the Energy Manager. The Energy Manager is part of the Enlighted Connected and Enlighted IoT configurations.

- Real-time measurements and verification of energy savings
- Space analytics data can be compiled into motion trails and heat maps
- Analyze traffic density and congestion in a space



Learn more about our available advanced controls options here:

www.lumenfocus.com/controls-overview

© 2023 Enlighted for all Enlighted content and images.

© 2023 Leviton Manufacturing Co. Inc. for all Leviton content and images.

