





ECL N G2 4 | LED Narrow Strip

Features:

- High performance LED technology
- 0-10V dimming drivers standard
- DALI drivers available
- Field replaceable LED boards and drivers
- Frosted diffuser available to help minimize glare and improve aesthetics
- A wide variety of lumen packages and lengths allows for flexibility in design and helps maximize energy savings
- Advanced controls available

Applications:

Suitable for most commercial and institutional applications

- Office
- Retail
- Coves
- Valences

Ambient Operating Temp.:

- -30°C to 40°C [LW, ML, MD, MH, HI]
- -30°C to 35°C [VH]
- -30°C to 30°C [SH]

Predicted Lifetime:

- L70: \geq 129,000 hrs (calculated)
- L80: ≥ 81,000 hrs (calculated)
- L90: ≥ 39,000 hrs (reported)
- 85% lumen maintenance @ 60,000 hrs (based on LM80 and insitu laboratory testing)

Construction:

- Precision brake formed from cold rolled steel
- Highly durable matte white finish.
 Optional matte black or metallic silver finish

Certifications:

- UL 1598 listed for US and Canada, suitable for damp locations
- DesignLights Consortium qualified on specific configurations (refer to DLC qualified products list for exact model numbers) http://designlights.org/





Warranty:

- 5 year limited system warranty see <u>www.LumenFocus.com</u> for complete warranty terms and conditions
- 10 year warranty option available on specific models (Not available on all models. Certain conditions apply. Consult factory or sales representative for details.)













Ordering Guide:

example: ECL N G2 4 MD UV FR 840 QC BK

Finish

Blank White BK Matte Black SL Metallic Silver

Series	Version	Length	Output	Voltage	Shielding	CRI/CCT	Hanging	Controls	Options
ECL N	G 2	4							
ECL N Narrow	G2 Gen 2	4 46"	LW Low	UV 120-277	Blank No Lenses	930 90 CRI/3000K	Blank None	Blank No Controls	Blank No Options
Strip		(48" Optional)	ML Medium Low MD Medium MH Medium High High VH Very High SH Super High	34 347V	FR Frosted Acrylic Diffusers	935 90 CRI/3500K 940 90 CRI/4000K 950 90 CRI/5000K	QC 10' Quick Hang Cable Kit	ZSOL Leviton Intellect Solo Programmable PIR/Daylight Harvesting Sensor ⁽¹⁾ ZLD1 Leviton Bluetooth-enabled Programmable Dimming/Occupancy/ Daylight Harvesting Sensor with Grouping (120-277V) ⁽¹⁾ ZLDU Leviton Bluetooth-enabled Programmable Dimming/Occupancy/ Daylight Harvesting Sensor with Grouping, Scheduling (120-480V) ⁽¹⁾ Z211L_	EXT10 10-Year Extended Warranty ⁽⁴⁾ C6 6' Single Circuit Cord Low Voltage Connect C10 10' Single Circuit Cord Cord Circuit Cord Cord Circuit Cord Cord Cord Cord Cord Cord Cord Cord
								Wattstopper FSP Programmable Photo/Motion Multi-Voltage Sensor (high/low/off) ⁽²⁾	D6 6' Dual Circuit Cor

Notes

- (1) See Page 4 for more details.
 (2) "_" = lens type. See Page 4 for more details.
- (3) See Page 5 for more details.
- (4) Not available on all models. Certain conditions apply. Consult factory or sales representative for details.
- (5) 120-277V / 0°C-50°C ambient.
- (6) " " for 2-circuit wiring, specify circuit A or B here.

Controls Accessories (order separately)



For Leviton Intellect Solo Sensor

ZLSOR-RA1 IR Programming Remote



For WattStopper Controls

FSIR-100 Wireless IR Programming Tool

(For Z211Lx)



For Leviton Intellect Networked Controls

DRKDN-U1W 1-Button Wireless Wall Controller 2-Button Wireless Wall Controller DRKDN-U2W DRKDN-U2W 4-Button Wireless Wall Controller DRKDN-U8W 8-Button Wireless Wall Controller



For Enlighted Controls

Enlighted Remote Control Wall Switch WS-2-00 (for Enlighted Connected & IoT) WS-2-00-IL Enlighted Remote Control Wall Switch

(for Enlighted One)

Cord

rd with ections

Cord

rd with ections

6' Dual Circuit Cord

D10

10' Dual Circuit Cord

Z311L

Wattstopper FSP Bluetooth-enabled Programmable Photo/Motion Multi-

Voltage Sensor (high/low/off)⁽²⁾

ZOSMD

Microwave Daylight/Motion Sensor

With Step-Dimming (High/Low/Off)(1)

ZLDS

Leviton Intellect DALI Sensor with Dimming/Occupancy/

Daylight Harvesting with Newtork Capabilities⁽³⁾

ZL7S

Leviton Intellect 0-10V Sensor with Dimming/Occupancy/

Daylight Harvesting with Newtork Capabilities⁽³⁾

ZLDC

Leviton Intellect DALI Fixture

Controller with Newtork Capabilities⁽³⁾

717C

Leviton Intellect 0-10V Fixture

Controller with Newtork Capabilities⁽³⁾

ZENLO

Enlighted Micro Sensor with Dimming/

Occupancy/Daylight Harvesting and

Enlighted One System⁽³⁾

ZENLC

Enlighted Micro Sensor with

Dimming/Occupancy/Daylight

Harvesting and Enlighted Connected
System⁽³⁾

ZENLI Enlighted Micro Sensor with Dimming/ Occupancy/Daylight Harvesting and Enlighted IoT System⁽³⁾

P(NEMA)

Plug (Specify NEMA configuration)

CC

Conformal Coating

LVL

0-10V Dimming Leads for Easy Field Access

48" Length (Standard Length is 46")

Emergency Pack - Up to 8W⁽⁵⁾

Emergency Pack - Up to 16W⁽⁵⁾

QWH(_) Quick Wire Harness⁽⁶⁾

Aligner Clips for Continuous Row Mounting

BAA

Buy American Act Compliant





Performance Chart:

Catalog #	Watts	Lumens (930)	LPW (930)	Lumens (935)	LPW (935)	Lumens (940)	LPW (940)	Lumens (950)	LPW (950)
ECL N G2 4 LW UV FR 9xx	15.4	2092.0	136.0	2100.8	136.6	2150.7	139.9	2150.7	139.9
ECL N G2 4 ML UV FR 9xx	22.3	3109.3	139.5	3122.4	140.1	3196.6	143.5	3196.6	143.5
ECL N G2 4 MD UV FR 9xx	29.6	4046.8	136.6	4063.9	137.1	4160.4	140.4	4160.4	140.4
ECL N G2 4 MH UV FR 9xx	34.2	4975.9	145.5	4996.9	146.1	5115.5	149.6	5115.5	149.6
ECL N G2 4 HI UV FR 9xx	43.5	6156.9	141.6	6182.9	142.2	6329.7	145.6	6329.7	145.6
ECL N G2 4 VH UV FR 9xx	56.3	8074.9	143.5	8108.9	144.1	8301.5	147.5	8301.5	147.5
ECL N G2 4 SH UV FR 9xx	72.5	10105.2	139.3	10147.8	139.9	10388.8	143.2	10388.8	143.2

Scaling Factor: No lens: 1.05

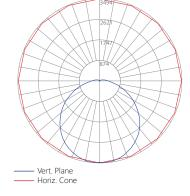
Photometric Data:

ECL N G2 4 SH UV FR 950

Test No.: LLIA001735-006 Luminaire Lumens: 10,389 lm Luminaire Watts: 72.5W Efficacy: 143.2 LPW Spacing Criterion (0-180): 1.24 Spacing Criterion (90-270): 1.30 Luminance Data (cd/sq.m) Áverage Angle In Average Average Degrees 0-Deg 45-Deg 90-Deg 40273 35954 35023 34965 31722 31018 28008 26590 26027 20323 21209 20392 11697 15460

Coefficients Of Utilization - Zonal Cavity Method **Effective Floor Cavity Reflectance 0.20**

RC		80				70				50			30	
RW	70	50	30	10	70	50	30	10	50	30	10	50	30	10
0	118	118	118	118	115	115	115	115	109	109	109	104	104	104
1	107	102	98	94	104	100	96	92	95	91	88	90	88	85
2	97	89	82	76	94	87	80	75	83	77	73	79	74	70
3	89	78	70	63	86	76	69	62	73	66	61	70	64	59
4	81	69	60	53	79	68	59	53	65	57	52	62	56	51
5	75	62	53	46	72	60	52	46	58	50	45	56	49	44
6	69	56	47	40	67	54	46	40	52	45	39	50	44	39
7	64	50	42	35	62	49	41	35	48	40	35	46	39	34
8	60	46	37	32	58	45	37	31	44	36	31	42	35	31
9	56	42	34	28	54	41	34	28	40	33	28	39	32	28
10	52	39	31	26	51	38	31	26	37	30	25	36	30	25



Zonal Lumen	Summary	
Zone	Lumens	%Fixt
0-20	1273.68	12.30
0-30	2708.31	26.10
0-40	4434.17	42.70
0-60	7771.58	74.80
0-80	9682.56	93.20
0-90	10055.04	96.80
90-120	292.09	2.80
90-130	314.23	3.00
90-150	330.84	3.20
90-180	333.75	3.20
0-180	10388.79	100.00

Tested in accordance with IES standards utilizing absolute photometry per LM-79-08

Schematic:





Length (L) = 46.00" (48.00" optional) Width (W) = 2.50" Height (H) = 2.165"



boards and drivers. This allows you to upgrade to more efficient technology in the future. Or, in the rare event of a failure, you can rapidly replace

defective components. Re-boardABILITY helps to ensure you won't get stuck with an obsolete light fixture. Learn more about Re-boardABILITY here.





Controls Summary:

Control Code	Туре	Capabilities	Communication
ZSOL	Motion (PIR), Daylight Harvesting	High/Low/Off	Wired 0-10V, Programmable via IR remote (sold separately)
ZLD1	Motion (PIR), Daylight Harvesting	High/Low/Off, High-End Trim, Grouping	Wired 0-10V, Programmable via Bluetooth App (iOS, Android)
ZLDU	Motion (PIR), Daylight Harvesting	High/Low/Off, High-End Trim, Grouping, Scheduling	Wired 0-10V, Programmable via Bluetooth App (iOS, Android)
Z211Lx	Motion (PIR), Photosensor	High/Low/Off, High-End Trim	Wired 0-10V, Programmable via IR remote (sold separately)
Z311Lx	Motion (PIR), Daylight Harvesting	High/Low/Off, High-End Trim	Wired 0-10V, Programmable via Bluetooth App (iOS, Android)
ZOSMD	Motion (Microwave), Photosensor	On/Low/Off	Wired 1-10V
ZLxS	Motion (PIR), Daylight Harvesting	High/Low/Off, High-End Trim, Grouping, Scheduling, Demand Response*, BMS Integration*, LLLC (Green- MAX DRC)	Wireless Zigbee 2.4 GHz Mesh, Programmable via GreenMAX DRC app. for iOS or Android along with DRKDN- UxW Wall Controller (sold separately)
ZLxC	Controller, No Sensors	High/Low/Off, High-End Trim, Grouping, Scheduling, Demand Response*, BMS Integration*, LLLC (Green- MAX DRC)	Wireless Zigbee 2.4 GHz Mesh, Programmable via GreenMAX DRC app. for iOS or Android along with DRKDN- UxW Wall Controller (sold separately)
ZENLO	Motion (PIR), Daylight Harvesting	High/Low/Off, High-End Trim, Grouping, Upgradable to Connected (ZENLC) or IoT (ZENLI)	Wireless Bluetooth Low Energy Mesh, Programmable via Enlighted Room Controller WS-2-00-IL (sold separately)
ZENLC	Motion (PIR), Daylight Harvesting	High/Low/Off, High-End Trim, Grouping, Scheduling*, Energy Monitoring*, BMS Integration*, Upgradable to IoT (ZENLI), LLLC (Enlighted IoT)*	Wireless Bluetooth Low Energy Mesh, Programmable via Enlighted IoT Software
ZENLI	Motion (PIR), Daylight Harvesting	High/Low/Off, High-End Trim, Grouping, Scheduling*, Energy Monitoring*, BMS Integration*, LLLC (Enlighted IoT)*, Space - Building Utilization*, Where - Real Time Location Services*	Wireless Bluetooth Low Energy Mesh, Programmable via Enlighted IoT Software

LLLC = Luminaire Level Lighting Control

Dimming Sensors (Z211/Z311)

- The Wattstopper FSP sensor provides multi-level control based on motion and/or daylight contribution
- Comes pre-installed on the fixture
- · Rated for cold locations
- Parameters for Bluetooth-enabled Z311 adjustable via phone app iOS or Android
- Parameters for Z211 adjustable via wireless configuration tool (FSIR-100 sold separately)
- Available with black lens for black finishes (pictured below)
- Two lenses available, tailored for the ideal detection area and mounting height:
 - L2: 360° lens, maximum coverage 48', diameter from 8' height
 - L3: 360° lens, maximum coverage 40', diameter from 20' height





Phone app interface for **Z**311 sensor

Microwave Occupancy Sensor (ZOSMD)

The Leviton OSM3D-DDW (or equivalent) detects

motion through low density materials using high frequency electromagnetic waves. This means it can sit discretely behind the ECLN's frosted lens. The ZOSMD features automatic switching based on motion and ambient light level. ZOSMD option adds step-dimming functionality - standby dimmina level 10% / 20% / 30% / 50%.

Max mounting height for ZOSMD is 40 feet.



Leviton Intellect Solo Dimming Sensor (ZSOL)

The ECLN can be equipped with an integrated Leviton Intellect Solo Sensor ("ZSOL" option). This is a 0-10V dimming Passive Infrared (PIR) occupancy and daylight harvesting sensor.

Other features:

- Partial-on
- Partial-off
- 8' to 10' mounting height
- IP20 rated
- Detection angle: 120 degrees
- IR remote available for programming sensor from the floor (sold separately)
- Can be used to comply with IECC, ASHRAE 90.1 and 2019 Title 24, Part 6 dimming, occupancy/vacancy sensing and daylight harvesting requirements.



Smart Sensors (ZLD1/ZLDU)





The ZLDx option includes high bay and low bay lenses along with aisleway masks that can easily be installed

or swapped out in the field. The high bay lens is good for 20'-40' mounting heights, while the low bay lens is good for 8'-20' mounting heights.

- Leviton Smart IP66 passive infrared (PIR) sensors
- Features mesh grouping (16 devices per group), occupancy sensing, daylight harvesting, scheduling (for ZLDU only), single-level switching
- Comes pre-installed on the center face of the fixture
- · Rated for cold locations
- Configurable through the Leviton Smart Sensor App using a smartphone or other Bluetoothenabled iOS or Android device



^{*} Additional equipment required. Contact LumenFocus representative for details



GreenMAX DRC Wireless Networked Control System

with Leviton Intellect Sensors & Controllers

The GreenMAX DRC Wireless Keypad Room Controllers are used as the brain of the system, managing the fixture integrated Leviton Intellect sensors & controllers. Wirelessly commission, configure, control, monitor and provision the GreenMAX DRC system using the GreenMAX DRC App and an Android or iOS smart device.

- Occupancy/Vacancy Sensing
- · Multi-Level Lighting, Partial-On, Partial-Off
- Daylight Harvesting
- Task Tuning
- Scheduling
- Grouping
- Demand Response
- BMS Integration
- ZigBee 2.4 GHz Wireless Mesh Network
- Up to 75' between devices
- * DRKDN-UxW room controller required for full functionality and programming of Intellect sensors & controllers





- PIR Occupancy Sensor
- Daylight Sensor
- 0-10V or DALI
- Up to 20' mounting height



- Wireless fixture controller, no sensor
- 0-10V or DALL



- 1-, 2-, 4-, and 8-button configurations
- Line voltage powered: 120-277V
- Max capacity: 60 devices
- Programmable: On/Off/Raise/Lower/ Toggle/Scene
- Use any Android or iOS device for configuration using the GreenMAX DRC App

Enlighted: All-in-one sensors, upgradeable systems

Enlighted's SMART Micro Sensor is an all-in-one unit: task tuning, high-end trimming, daylight harvesting, and occupancy/vacancy detection. **Max installation height is 15 feet.**

Enlighted sensors come standard with the Enlighted One system (the "ZENLO" option). Enlighted Connected ("ZENLC") offers even more options. The Enlighted IoT ("ZENLI") option allows the full implementation of Enlighted's services. Each system can be fully upgraded to the next tier in the future. So if you start with Enlighted One but want to add energy reporting or building management systems integration in the future, you can.



Enlighted Capabilities*	Enlighted One (ZENLO)	Enlighted Connected (ZENLC)	Enlighted IoT (ZENLI)
Motion and Switch Groups	✓	✓	✓
Daylight Harvesting	✓	✓	✓
Schedule Lighting		✓	✓
Energy Reporting & Optimization		✓	✓
Environment Data & Lighting Controls API		✓	✓
Building Management System Integration		✓	✓
Where & Space Applications			✓
Location & Occupancy APIs & Beaconing			✓
Future App & API Ready			✓

Note: Additional equipment required for ZENLC and ZENLI

Real-time data analytics

Enlighted's control units compile data in real-time, which can be viewed via the Energy Manager. The Energy Manager is part of the Enlighted Connected and Enlighted IoT configurations.

- Real-time measurements and verification of energy savings
- Space analytics data can be compiled into motion trails and heat maps
- Analyze traffic density and congestion in a space



Learn more about our available advanced controls options here:

www.lumenfocus.com/controls-overview


© 2023 Enlighted for all Enlighted content and images.

 $\ \ \, \mathbb{O}$ 2023 Leviton Manufacturing Co. Inc. for all Leviton content and images.





Other Options:



Shielding Frosted acrylic diffuser lenses minimize glare and improve aesthetics.




Conformal coating Grants LED boards added protection from moisture and corrosion in more hazardous environments.





Cords are available in single circuit or dual circuit, 6' or 10'. Standard plug is optional, as are other NEMA configurations if specified.



Hanging The QC hanging kit from ALP comes in 10' or 20'. Cables are pre-looped for easy installation and designed for easy fixture height adjustment. When ordered, QCs come boxed with each fixture.